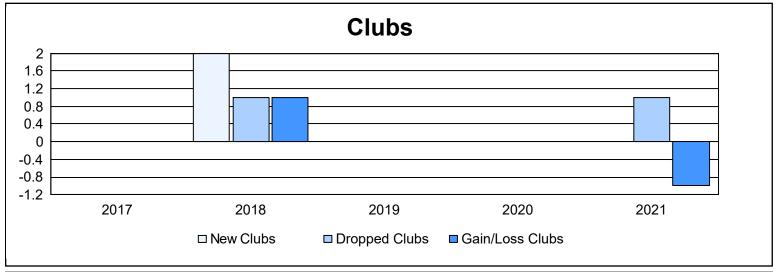
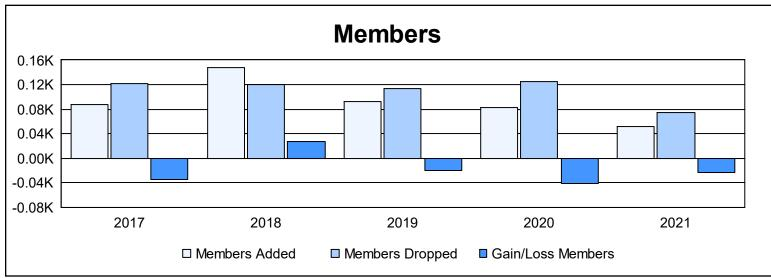
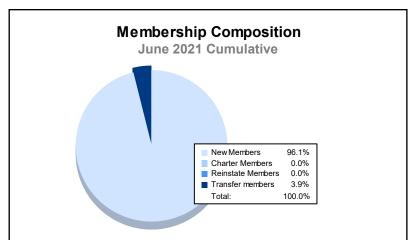
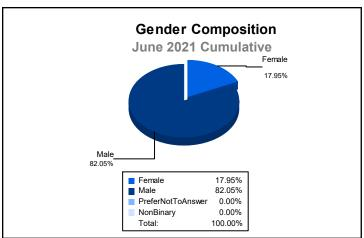
District 111RN As of June 2021 Cumulative

Year	New Clubs	Dropped Clubs	Gain/ Loss Clubs	New Members	Charter Members	Reinstate Members	Transfer Members	Total Member Added	Total Members Dropped	Gain/ Loss Members
2016-2017	0	0	0	82	0	0	6	88	122	-34
2017-2018	2	1	1	101	41	1	4	147	120	27
2018-2019	0	0	0	87	1	0	5	93	113	-20
2019-2020	0	0	0	74	0	0	9	83	125	-42
2020-2021	0	1	-1	49	0	0	2	51	75	-24
Average	0	0	0	79	8	0	5	92	111	-19









MBR0065 Page 2 of 2 5/10/2022 2:54:54AM